



## <u>Classic</u>

The sectional roller insulated door Thermicroll<sup>®</sup> Classic is suitable for any type of industrial vain which requires an <u>easy, fast</u> <u>and compact closing.</u>

The product is characterized by the presence of oversized mechanical parts that contribute to the <u>durability</u> of the door and ensure that it is not necessary extraordinary maintenance interventions.

A robust tube with direct transmission wraps the insulated mantle; that requires no balance spring system, so decreases the routine maintenance and related costs.

The section of the curved profile allows an upper winding with reduced size and a <u>silent</u> movement of the mantle.

It is possible to insert windows in transparent polycarbonate able to give plenty of light to your interior spaces.

The creations of the insulated doors Thermicroll<sup>®</sup> are <u>certified</u> as exclusive and original products, unique for strength, practicality, functionality and quality.

## Technical Data Sheet ThermicRoll<sup>®</sup> Classic

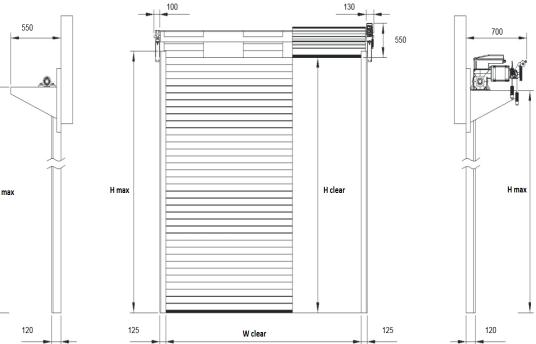
 $7000 \times 5000 \text{ mm}$ 




	7000 x 5000 mm	Overall dimensions (W X H)
550	~ 0.1 m/s	Opening speed
	~ 0.1 m/s	Closing speed
	Galvanized or painted steel (OPTIONAL)	Structure
	Brushed oxidized aluminium: thickness 22 mm Pre-painted steel: thickness 22 mm Powder painted (OPTIONAL)	Mantle
.0.	380 V	Control Panel
	400 V	Power supply
H max	50 Hz	Frequency
	Mechanical	Limit switches
	Anti-crushing sensor (OPTIONAL)	Safety side [EN 13241]
	Standard	Manual use/maintenance
	Standard	Nameplates
	200,000 opening/closing cycles	Durability
	12 months	Warranty

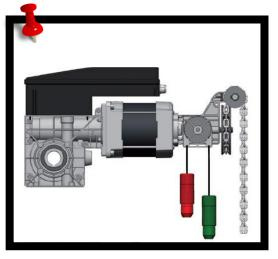
## OPTIONALS Wire rope anchors Flashing lights Magnetic detector Numeric keypad Key switch Light Tower

Overall dimensions (W, x, H)









ROLLTORE SRL Viale Artigianale, 5 VEZZA D'ALBA (CN) +39 0173 658242 info@thermichroll.com